ENVIRONMENTAL SERVICES



Health Care Facilities *An Ergonomic Review*

Deborah Behl, Joanna Kolton, Mariah Levitt

May 1, 2003

Agenda

- Introduction
- Methodology
- Description of Employees
- Discussion of Injuries
- Literature Review
- Activities
 - Potential Problems
 - Recommendations



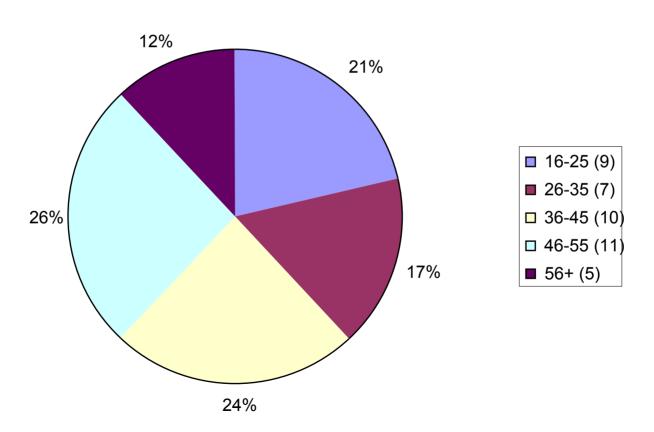
Methodology

- Literature Review
- Site Visit / Data Collection
- Client Profile & Analysis
- Data Analysis (REBA)
- Data Compilation
- Recommended Actions



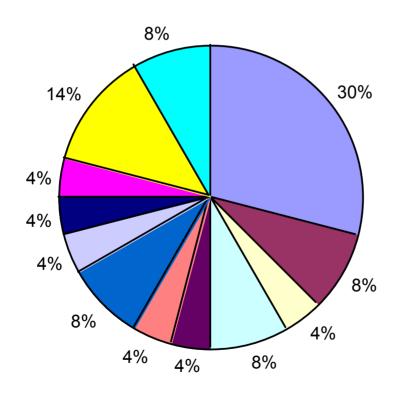
Description of Employees

Number of Employees



Discussion of Injuries

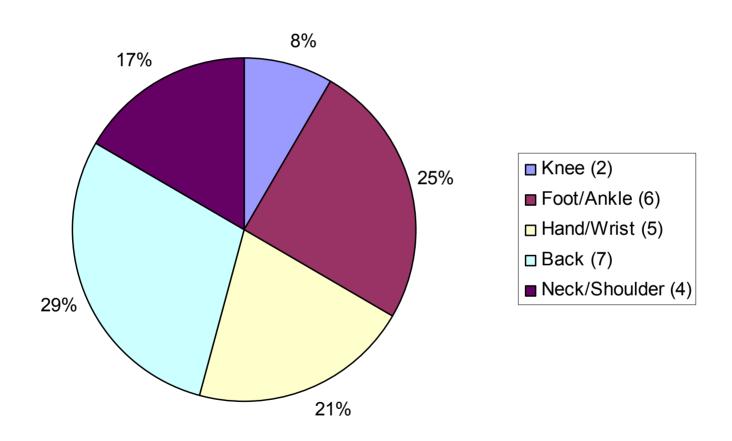
Injury Activity



- □ pushing/pulling carts (7)□ pushing object (2)
- cleaning stairwell (1)
- □ lifting objects (2)
- bent over (1)
- using floor stripper (1)
- using auto scrubber (2)
- □ using buffer (1)
- carrying boxes (1)
- getting linens from cart (1)
- □ jobs requiring kneeling (3)
- opening overhead door (2)

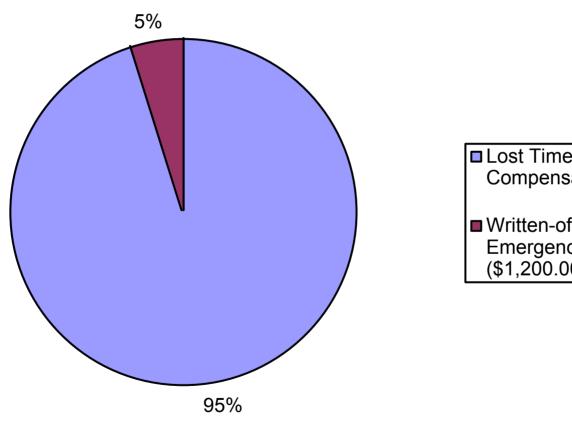
Discussion of Injuries

Injury Type



Discussion of Injuries

Breakdown of Injury Costs



- Lost Time Paid by Workers Compensation (\$22,261)
- Written-off Costs of Emergency Room Visits (\$1,200.00)

Activities

- Scrubbing toilets & beds
- Pushing & pulling heavy carts
- Mopping under beds
- Buffing floors







Scrubbing Toilets & Beds

REBA Score: 13 REBA Score: 12

High Risk Level-





POTENTIAL PROBLEMS:

Wrist: flexion & extension

Shoulder: abduction & twisting

Back: flexion greater than 65 degrees

One-handed task: static vs. dynamic

DEA470/670 2003, © Cornell University

Recommendations for Scrubbing Activities

Use scrubbing tool rather than a rag

Adjustable handle angles could prevent wrist

deviation

- Toilet placement
 - Accessible from all sides
 - Adjacent to bench
- Adjustable bed height

Pushing & Pulling Carts

REBA Score: 10 REBA Score: 9

High Risk Level-





POTENTAL PROBLEMS:


Wrist: deviation & flexion

Arm & Shoulder: abduction

Neck & Back: twisting & flexion

Recommendations for Pushing & Pulling Carts

- Reduce weight of cargo
- Only one cart at a time
- Push instead of pull
- Ergonomic wheels
- Motorized carts
- Handles
 - Presence
 - Placement
 - Power grip orientation





Mopping Under Beds

REBA Score: 8 (High Risk Level)



POTENTIAL PROBLEMS:

Back: flexion

Neck: flexion & twisting

Shoulder: fatigue to trapezius muscle

Upper Arm: repetition of abduction & adduction

Recommendations for Mopping Under Beds

- Ergonomic Mop
- Longer handles
- Switching hand positions
- Frequent breaks to relieve stress to trapezius muscle & elbow







Buffing Floors

REBA Score: 5 (Medium Risk Level)



POTENTIAL PROBLEMS:

Wrist: flexion & ulnar deviation

Upper/Lower Limbs & Back: MSDs

Whole Body: vibration

Recommendations for Buffing Floors

- Ensure high-traction floor
- Provide anti-vibration gloves
- Place handles at shoulder width
- Rotate handles 90 degrees
 - Replace palm-down grip with power grip
 - Eliminates dangerous shoulder, arm, and neck deviation and abduction

Palm-down grip





Power grip